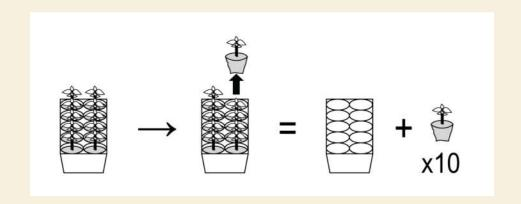
SPROUT®

Transplanting

WHAT IS TRANSPLANTING?

• It is the transferring of the young plants from the plant tray to the field





WHY DO WE DO TRANSPLANTING?

- I. To prepare the roots of young plants before exposing to the adverse outdoor conditions
- 2. To prepare the eco garden field by weeding for survival of young plants
- 3. So that all the plants age and grow evenly

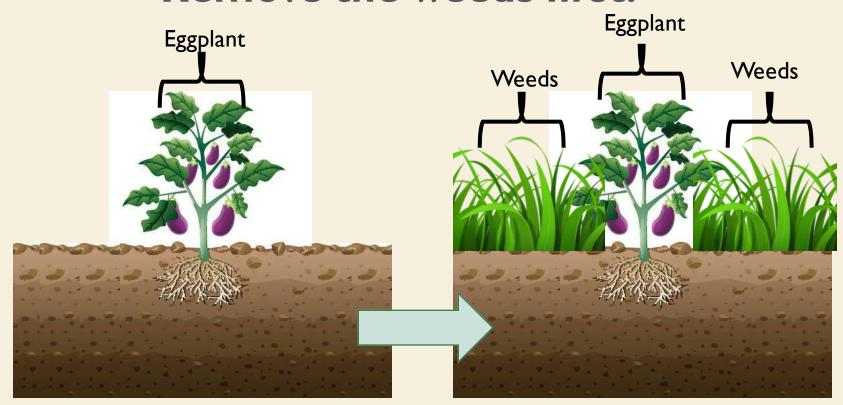
HOW DO WE DO TRANSPLANT?







Remove the weeds first!



When do we do transplant?

First, make sure all the young seedlings in the germination tray to have 3 leaves with collars before transplanting to make sure even growth in all plants

A day before transplanting

- Rinse the peat moss first with water a day before transplanting → To remove any impurities and salt
- Make sure the peat moss is in wet condition after rinsing
- Start the fertigation system a day before transplanting(without any plants in the seed beds) → to allow nutrients to be available as soon as they transplant
- Place the dripper into the spots where you plan to transplant the corn

Procedure:

I. Take the young plants out of the tray




Hold gently!
The young plants are fragile.
Take great care handling them

Do not remove the Soil that sticks to the roots

Push the bottom part of the tray to allow easy removal of young plants

2. Plant the young seedlings into the ground of the field



3. Water the plants everyday. Two times: One in the morning and afternoon



WHAT DO YOU NEED TO PREPARE?

- I. Use gloves
- 2. Use a spade to dig the soil
- 3. Do not touch any unknown insects that you see
- 4. Use headwear to protect yourself from the sun